TOMBO™ BRAND

NA BELLOW-Q™

Non-metallic flexible expansion joint





For many types of plants and equipment

TOMBO™ No.9999-NA NA BELLOW-Q™ is a non-metallic expansion joint which absorbs expansion and contraction movement due to heat expansion, vibration and land subsidence in the flue ducts of plants and equipments such as thermal power plants, steelworks, industrial incinerators, oil refineries and so on.

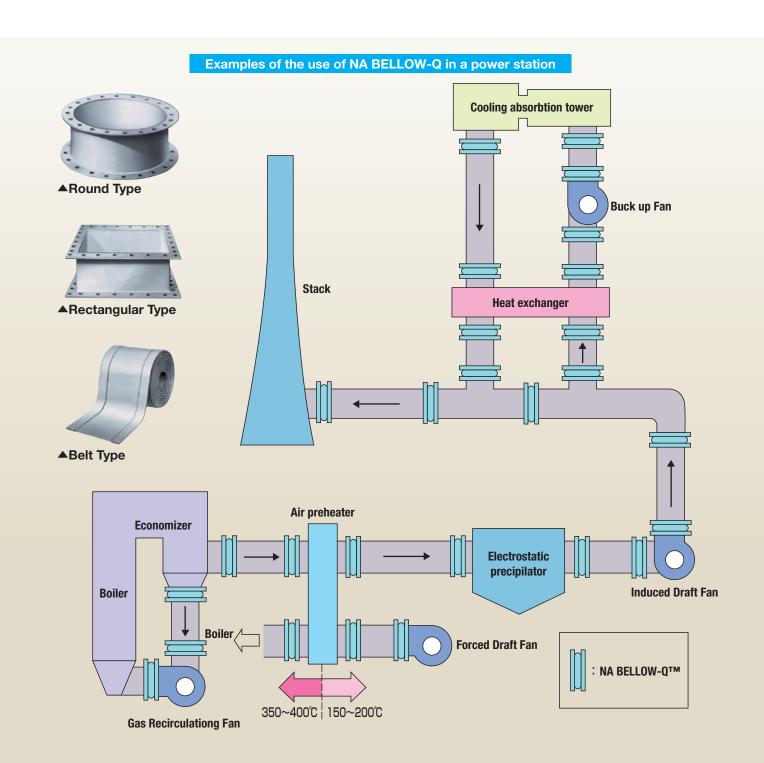
- *"TOMBO" is a registered trademarks or trademarks of NICHIAS Corporation.
- *Names with a TM symbol are trademarks of NICHIAS Corporation.

Features

NA BELLOW-Q has been developed as a flexible joint to absorb the heat expansion, vibration and pressure of large size flue ducts.

It features outstanding corrosion and heat resistance.

- 1. Easy duct designing because of the small reaction.
- 2. Round shape, a corner can prepare it.
- 3. Light in weight and handling is easy.
- 4. Excellent in corrosion and heat resistance.
- 5. Low flow resistance.
- 6. Excellent weather resistance.
- 7. Short production lead time.



Basic Structure

The structures of the NA BELLOW-Q are shown in the diagram below.

It is made up of the flexible bellows, the backup bar securing the bellows to the duct, the set bolts and nuts for face to face adjustments and the sleeve to prevent friction.

There are two types of fixture structures, the flare type and the belt type.

The flare type is marked F and the belt type is marked B.

The flare type is lighter than the belt type.

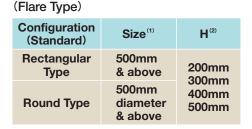
The belt type is recommended for high temperature service.

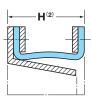
Thermal insulation mat type is also available.

Туре	Attachment Cross-section Structure		Duagayyya	Valasitu	Tamanayatıya	NA BELLOW-Q	
	F (Flare Type)	B (Belt Type)	Pressure (kPa)	Velocity (m/s)	Temperature (°C)	General Gas	Corrosive Gas
Q-1000			±9.8	25 under	250	NAQ-025 NAQ-025P	NAQ-025 NAQ-025P
Q-1100		-29.4 \$ +9.8	25 above 40 under	250		NAQ-025 NAQ-025P	
				300		NAQ-025-300	
				350		NAQ-025-350	
		-29.4 \$ +9.8	40 above	350		NAQ-025P-350	
				450		NAQ-025P-450	
				600		NAQ-025P-600	

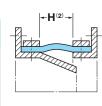
^{*}The individual design product is possible, too. (NAQ-099)

Configuration and dimensions (Standard H Dimension 300mm)





(Beit Type)				
Configuration (Standard)	Size ⁽¹⁾	H ⁽²⁾		
Rectangular Type	300mm & above	200mm 300mm		
Round Type	300mm diameter & above	400mm 500mm		

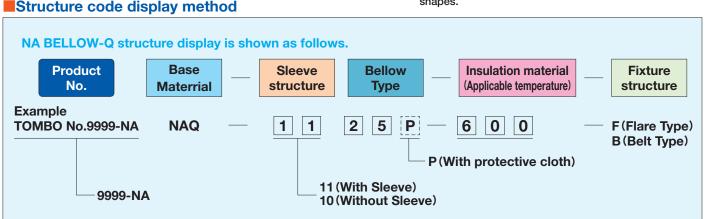


Note: (1) There are no limits on the maximum size.

Irregular shapes are also available.

Note: (2) Face to face length (H) means possible expansion displacement absorption range.

 Please consult us for small size bellows and irregular shapes.



^{*}Please refer to the next page for the production type.

Composition of Main body

There are several composition type of the NA BELLOW-Q body as shown below. Inorganic fiber cloth, used for the main body of the bellow, is bulky cloth made from special inorganic fiber yarn.

NAQ-025 is the basic type which features a sealed layer of PTFE film.

NAQ-025P type has protective cloth on the inside of the sealed layer.

NA BELLO-Q					
Bellow Type	Body Structure	Bellow Type	Body Structure		
NAQ-025	Inorganic fiber cloth PTFE	NAQ -025-350	Inorganic fiber cloth PTFE Thermal insulation material		
NAQ -025P	Inorganic fiber cloth PTFE Protective layer (Inorganic fiber cloth)	NAQ -025P-350 -450	Inorganic fiber cloth PTFE XXXXXXXXXXXXXXXXXXXXXXXXXXXXXXXXXXX		
NAQ -025-300	Inorganic fiber cloth PTFE Thermal insulation material	-600	material		
		NAQ-099	Specially designed structure (Designed based on application conditions)		

NAQ-025 (Standard Structure)

The basic composition is made of inorganic fiber cloth fused to PTFE sealing material which features excellent heat resistance, corrosion resistance and bending strength.

The outside is fused to reinforcing inorganic fiber cloth. Service temperature limit:250°C

NAQ-025P

NAQ-025P is same as NAQ-025 except additional layer of inorganic fiber cloth.

Service temperature limit:250°C

NAQ-025-350

NAQ-025-350 is same as NAQ-025 except for an additional layer of thermal insulation. Service temperature limit:350°C

NAQ-025P-350 NAQ-025P-450 NAQ-025P-600

These three types are same as NAQ-025P except additional layer of insulation.

These are mainly used as belNAt typs.

Service temperature limit:350°C (NAQ-025P-350)

Service temperature limit:450°C (NAQ-025P-450)

Service temperature limit:600°C (NAQ-025P-600)

NAQ-099

NAQ-099 is a code number signifying bellow structures other than the standard type.

Materials shown below are available.

Chloroprene, Butyl rubber, EPDM, Chloro sulfonated polyethylene, Silicon rubber, Fluoro rubber, Fluoro resin, Nylon, Aramid fiber, Glass cloth, Silica cloth, Glass wool mat, FINEFLEX BIO blanket.

Backup bar

The backup bar is used to fix the bellow to the duct flange.

As the bar does not come into contact with the interior flow, it does not corrode.

Standard material: Carbon steel.

Sleeve

The sleeve is used as protection of bellow from dust and tul-bulence.

standard material:Carbon steel.

Depending on a condition, it is necessary to choose different materials.

Performance

Inorganic fiber cloth used for NA BELLOW-Q is made of high strength and flexible glass fiber fabrics. Chart 1 shows a physical properties of inorganic fiber cloth. PTFE film is fused to inorganic fiber cloth as corrosion resistant layer of NA BELLOW-Q. It has a outstanding performance for resistance to flexure and buckling fatigue which are essential

factors for bellows.

Then, chart 2 shows performance of NA BELLOW-Q body (NAQ-025 type). We also conducted the flexing fatigue test under heat for 20,000 cycles (at a rate of one cycle per day and equal to 50 years of use.) and no abnormality was found.

■Performanse of body material

(PTFE fused inorganic fiber cloth) (Chart1)

(Chart1)				
	PTFE fused inoroganic fiber Cloth			
Thickness (mm)	1.8			
Tensile Strength (N/25mm)				
Auchieut Teuen	Warp	1304		
Ambient Temp.	Weft	784		
260°C (24hrs)	Warp	1245		
200 G (24nrs)	Weft	706		
Resistance to flexure-Tensile strength after 50,000 cycles (N/25mm) (1)				
Austriant Tomo	Warp	745		
Ambient Temp.	Weft	637		
260° C (24hrs)	Warp	755		
200 C (24nrs)	Weft	588		
Buckling Fatigue Te (Stroke 50mm, 50,00	No abnormality			

Note: (1) Resistance to flexure is shown in terms of tensile strength after 50,000 flexures on a JIS K6260 dematcher bending tester.

Note: (2) In the buckling fatigue test, the material is placed as shown in the diagram, bent to 90 degree angle and attached to the test machine.

Test piece: 50mm × 100mm

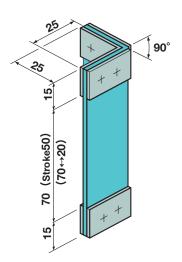
Stroke: 50mm

Speed: 60times per minute Number of backlings: 50,000times

*Above figures are test resule and shall not be used for

specification purpose.

*Measurement organization:NICHIAS Corporation



Perfomanse of NA BELLOW-Q body

(Chart2)

		NAQ-025			
Te	Tensile Strength (N/25mm)				
	Ambient Temp.	Warp	2525		
		Weft	2010		
		Warp	2182		
		Weft	1667		
Н	eat Resistance (°C)	250			
Flow Resistance (m/sec)			25max. (1)		
h	exing Fatigue Test (eat (60mm flexure, 0,000cycles) (2)	No abnormality			

Note: (1) In case of in excess of 25m/sec, a sleeve is fitted. Note: (2) Flexing fatigue under heat, test conditions Bellows:NAQ-1125P, with insulation blanket of 50mm. Dimensions:660mmID×300mmH

Conditions:

Flow: Hot Air
Temperature: 450C
Pressure: 7.4KPa
Flexure volume: 60mm

Flexure speed: 6times per minute

*Above figures are test resule and shall not be used for specification purpose.

*Measurement organization:NICHIAS Corporation

■Instructions of the use

If there is gas flow turbulence (Apparatus placement and a duct layout before and after NA BELLOW-Q), insulation material may not demonstrate sufficient performance.

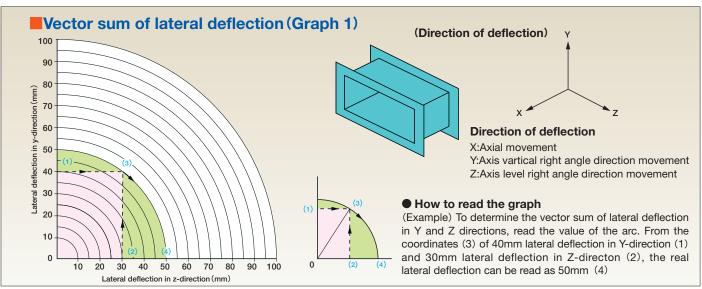
- *Manhole gasket is used as standarsd for the joint part of the duct flange and NA BELLOW-Q.
- Gasket except Manhole gasket doesn't have sufficient air tightness, so it can't seal perfectly.
- *Bolt will be loose when it tightened only once, so please additional tightening as necessary.
- *Please contact us in advance if severe sealing is required.

■Various Test Equipment

Dematcher bending tester

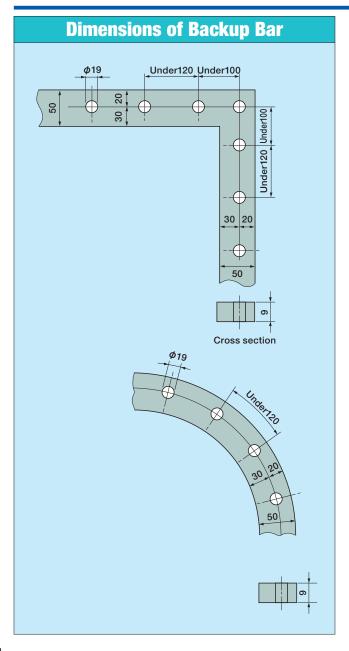


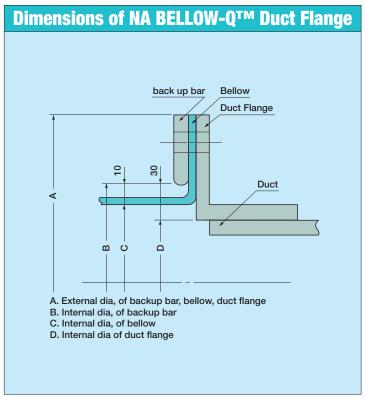
Flexural Perfomance

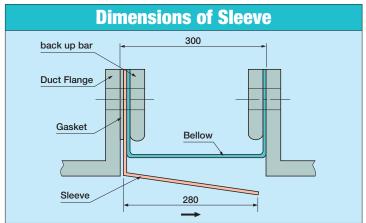


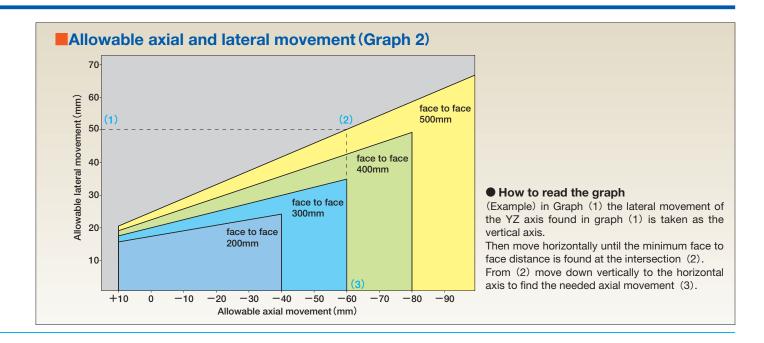
^{**}This diagram shows the deflection vector of NAQ-1000 type without sleeve.
When sleeve is used, this diagram will not be applied. For details, please consult us.

Design standards Flanges etc. for use with NA BELLOW-Q™ are as follows.










■ Applications -Please refer to handling manual before installation/usage.











■Head Office

6-1, Hatchobori 1-chome, Chuo-ku, Tokyo 104-8555, Japan

International Marketing and Sales Group

Phone: 81-3-4413-1132 Fax: 81-3-3552-6108

Web Site: https://www.nichias.co.jp/

Overseas Sales Companies

Indonesia

PT. NICHIAS SUNIJAYA

Panin Life Center, 2nd Floor, Room 205, Jl. Letnan Jenderal S. Parman

Kav. 91, Jakarta 11420, Indonesia

Phone: +62-21-56956207 Fax: +62-21-56956208/56956209

Malavsia

NICHIAS SOUTHEAST ASIA SDN. BHD.

Suite A1102, 11th Floor, West Wing, Wisma Consplant 2,

No. 7, Jalan SS 16/1, 47500 Subang Jaya, Selangor Darul Ehsan, Malaysia.

Phone: +60-3-5636-4067 Fax: +60-3-5636-4078

Singapore

NICHIAS SINGAPORE PTE. LTD.

25 International Business Park, #01-15/17 German Centre,

Singapore 609916

Phone: +65-6571-0830/0838 Fax: +65-6265-7681

NICHIAS VIETNAM CO., LTD

Room 12-K, 12Floor, Center Building,

Hapulico Complex No1 Nguyen Huy Tuong,

Thanh Xuan Trung, Thanh Xuan, Hanoi, Vietnam

Phone: + 84-4-3791-7194 Fax: + 84-4-3791-6203

Thailand

NICHIAS (THAILAND) CO., LTD.

85 Moo 1, Wellgrow Industrial Estate T. Homsin, A. Bangpakong

Chachoengsao 24180, Thailand

Phone: +66-38-570-600 Fax: +66-38-570-601

THAI NICHIAS INTERNATIONAL CO., LTD.

Unit 1107, 11th Floor, AIA Capital Center

89 Ratchadaphisek Road, Dindaeng, Dindaeng, Bangkok 10400 Thailand

Phone: +66-2-001-2060 Fax: +66-2-001-2062

NICHIAS (SHANGHAI) TRADING CO., LTD.

霓佳斯 (上海) 贸易有限公司

Room 1701, THE PLACE, Tower A, No. 100 Zun Yi Road,

Changning District, Shanghai, P.R.China Postcode 200051

中国上海市长宁区遵义路100号虹桥南丰城A栋1701室 邮编200051

Phone: +86-21-6236-1783 Fax: +86-21-6236-1781

NICHIAS (SHANGHAI) TRADING CO., LTD. Guangzhou Branch

霓佳斯(上海)贸易有限公司 广州分公司

17F-G, Gold Sun Building, No.109 Tiyu West Road, Guangzhou,

Guang Dong Province, 510620, P.R.China

中国广东省广州市天河区体育西路109号高盛大厦17楼G室 邮编 510620

Phone: +86-20-3879-1640 Fax: +86-20-3879-1647

NICHIAS (SHANGHAI) AUTOPARTS TRADING CO., LTD.

霓佳斯(上海)汽车零部 贸易有限公司

Room 1702, THE PLACE, Tower A, No. 100 Zun Yi Road,

Changning District, Shanghai, P.R.China Postcode 200051

中国上海市长宁区遵义路100号虹桥南丰城A栋1702室 邮编200051

Phone: +86-21-6236-2668 Fax: +86-21-6236-2667

Germany

NICHIAS AUTOPARTS EUROPE GmbH

Prinzenallee 7, 40549 Düsseldorf, Germany

Phone: +49 (0)211-52391-058 Fax: +49 (0)211-52391-200

Overseas Construction Companies

NICHIAS SOUTHEAST ASIA SDN. BHD.

Suite A1102, 11th Floor, West Wing, Wisma Consplant 2,

No. 7, Jalan SS 16/1, 47500 Subang Jaya, Selangor Darul Ehsan, Malaysia.

Phone: +60-3-5636-4067 Fax: +60-3-5636-4078

THAI-NICHIAS ENGINEERING CO., LTD.

45 Huaypong-Nongbon Road, Huaypong, Muang Rayong,

Rayong Province 21150, Thailand

Phone: +66-38-682-242 Fax: +66-38-691-156

Overseas Factories

Indonesia

PT. NICHIAS ROCKWOOL INDONESIA

PT. NICHIAS METALWORKS INDONESIA

Malavsia

NICHIAS FGS SDN. BHD.

NT RUBBER-SEALS SDN. BHD.

NICHIAS HAIPHONG CO., LTD.

China

SUZHOU NICHIAS INDUSTRIAL PRODUCTS CO., LTD.

(苏州霓佳斯工业制品有限公司)

SUZHOU NICHIAS SEAL MATERIAL CO., LTD.

(苏州霓佳斯密封材料有限公司)

SHANGHAI XINGSHENG GASKET CO., LTD.

(上海兴盛密封垫有限公司)

SUZHOU SHUANGYOU AUTOPARTS CO., LTD.

(蘇州双友汽车零部件有限公司)

India

NICHIAS INDUSTRIAL PRODUCTS PRIVATE LTD.

NICHIAS AUTOPARTS EUROPE a.s.

Mexico

NAX MFG, S.A.DE C.V.

Cautions

- The products included in this catalog are intended for common use, including those presented in the catalog. If you intend to use any of the products in a way that requires extremely high quality and reliability such that any possible defect may directly affect the safety of human lives, please make sure to consult with our company in advance and take necessary measures at your responsibility.
- please make sure to consult with our company in advance and take necessary measures at your responsibility.

 Because the stated material values may vary according to actual usage environments or circumstances, please consider such figures as indications for reference.

 The content of the catalog explains the features of the products when they are used alone. When actually using the products, please start using them after testing them under the actual usage environment.

 The center of the explanation of the products may be modified without any extrance and
- The content of the explanation of the products may be modified without any advance notice, and The content of the explanation of the plotteds may be industried without advance notice. Please obtain the production of the product may also be discontinued without advance notice. Please obtain the latest version of the catalog, and confirm the content thereof. The date of issuance of this catalog is printed in the upper left corner of this page.

 The standards, accreditation and provisions of laws included in the catalog may not conform
- with the latest version thereof.

 We strictly prohibit any acts of infringement upon our rights that are protected by the Copyright Act with regard to information included in the catalog, through the production of copies or imitations, misappropriation or unauthorized reprinting.
- Please be informed that, in the case where any problem involving a third party's industrial
 property right arises due to the use of any product included in the catalog, our company shall
 not be responsible for any problems other than the problems arising strictly due to reasons
- related to only such products.

 Please be aware that our company will not bear any responsibility for the following damage related to our products:

 - Dated to our products:

 Damage arising due to natural disasters or accidents occurring for reasons that are not attributable to our company;

 Damage arising due to remodeling, repairing or other acts by a third party;

 Damage arising due to the willful intent or negligence of the customer or the user, or due to the improper use or use under abnormal conditions of the products;

 Damage arising due to the failure to carry out regular checkups and appropriate repairs, maintenance and part replacements, considering various conditions, such as the usage conditions, usage environment and usage period, etc., of the product;

 Indirect damage (including any operational damage, lost profits, opportunity losses, etc.) arising due to the use of or inability to use our company's product;

 Damage arising due to a situation which was unforesseable under the technical standards at the time of the shipment of our company's product; or